

Kansas Board of Regents Resources

Vera Brown

Director for Career and Technical Education

Mistie Knox

Associate Director, Academic Affairs

Kansas Board of Regents Building a Future for Kansas Families, Businesses and the Economy

Students Right To Know Act

• The federal Student Right-to-Know Act is a law passed by Congress in 1990 that requires institutions eligible for Title IV funding under the Higher Education Act of 1965 to disclose the completion or graduation rate of certificate- or degree-seeking, full-time students entering those institutions. The law requires colleges and universities that administer federal Title IV funds to disclose certain information to prospective and enrolled students, parents and employees. The law requires institutions to collect, report, and disclose graduation rates for full-time, first-time, degree-seeking undergraduate students. <u>S.580 - 101st Congress (1989-1990): Student Right-To-Know and Campus Security Act | Congress.gov | Library of Congress</u>

• Kansas state law - Students Right to Know Act, K.S.A. 72-297:

Requires the state department of education to ensure the distribution to each student or each student's parents the degree prospectus information published by the state board of regents in accordance with K.S.A. 74-32,303, and amendments thereto, the Kansas training information program report published in accordance with K.S.A. 74-32,418, and amendments thereto, any other information relevant to students' understanding of potential earnings as determined by the department of labor and the potential earnings published by each branch of the armed services of the United States military.

https://kslegislature.org/li/b2023 24/statute/072 000 0000 chapter/072 002 0000 article/072 002 0097 section/072 002 0097 k/



2021 HB 2085 (K.S.A. 72-297)

"On or before October 15, 2022, and each year thereafter, the state department of education shall ensure the distribution, including by electronic communication, to each student or each student's parents the degree prospectus information published by the state board of regents..."



Students Right To Know Act

• Link to KSDE's page: <u>Kansas State Department of Education > Agency > Division of Learning Services > Career</u> <u>Standards and Assessment Services > Content Area M-Z > Students' Right to Know Act (ksde.org)</u>

• Link to KCKCC's page which features IPEDS data to satisfy the federal requirement: <u>https://www.kckcc.edu/about/our-students/student-right-to-know-act-ipeds.html</u>

 Link to the Kansas statute that requires KBOR to publish degree prospectus information for each undergraduate degree program offered by each postsecondary educational institution that summarizes information and statistics on such degree program, and requires each postsecondary educational institution to provide any necessary information to the state board of regents upon request: <u>https://kslegislature.org/li/b2023_24/statute/074_000_0000_chapter/074_032_0000_article/074_032_0303_k/</u>



More data can be found at kansasregents.org

- ★ KSDegreeStats Portal to calculate ROI on our degrees
- ★ KTIP Portal to see wages from our certificate programs
- ★ Kansas Higher Education Statistics "KHEStats"
- ★ Transfer Portal to see courses with systemwide acceptance
- ★ Military Portal to see academic credit for military training
- ★ Databooks for Each Sector

Or contact our agency: 785-430-4240



Search Results

Click on the **Degree Title** below to review the Kansas DegreeStats for that program, or select up to 3 to compare and click **Compare Degree Programs** at the bottom.



Compare Up to 3	Institutions 🔶	Degree Title 🔷	Award 🔶	Required Hours 🔶
	Search Institutions	Search Degree Title	Search Awards	Search Hours
	Wichita State University	COMPUTER SCIENCE	Bachelor Degree - BS	120
	Emporia State University	COMPUTER SCIENCE	Bachelor Degree - BS	120
	University of Kansas	COMPUTER SCIENCE	Bachelor Degree - BS	128
	Dodge City Community College	COMPUTER SCIENCE	Associate Degree - AAS	62
	Fort Hays State University	COMPUTER SCIENCE	Bachelor Degree - BS	120
	Kansas State University	COMPUTER SCIENCE	Bachelor Degree - BS	120

Showing 1 to 6 of 6 entries

Previous 1

Next



Kansas Higher Education Statistics

(🛞) Kansas Higher Education Statistics

Select Delivery Method: Select Delivery Method: All Delivery Method: Select Term: Select Year: Select Term: Select Year: Select Year: Arrow Int Level Arrow Int Level Multiple Terminet's Journary on Level Kansas Board of Regents Brow Int Level Kansas Board of Regents Enrollment Summary for All Delivery Methods by Full-time Equivalency Academic Year 2003 Year Vear Year Year Weightst thing Students by Location Recipients Summary Institution Type Institution Institution Type Institution State University 4,999 4,931 4,999 4,738 4,404 -7,418 Otharis Binet Summary Institution Type Institution Type Institution Type Institution Type State University 6,435 6,235 6,138 5,405 7,458 4,647 4,046 -7,458 Intertion Status Intertion Status Intertion Status Intertion Status 1,758 1,178 1,336 1,774 1,366 1,774 1,366 1,774 1,366 1,774 1,366 1,774 1,365	Profiles High School Fall Co	Enrollmont	Retention Transfers	Credentials Graduat	tion Studen	t Succore In	day Em	oloumont (Wagor	Tuition	Finance	Resource	~
Institution All Delivery Methods TENDE Select Term: Select Year: Select Report Type: Select Output Type: Institutionary enclosed Academic Year: 2023) FTE Note Note am Type enclosed Academic Year: 2023) FTE Note Note shoup Enclosed Select Term: Select New Year Note Note Structure Constructure Year Note Note Note Shoup Systemides Summary Kansas Board of Regents Note Note Note State Universities Emporia State University 4,909 4,931 4,939 4,547 4.0% -7.4% Institution Type Institution 2018 2019 2020 2021 2022 2023 1 Year Chg 5 Year Chg Institution Type Institution 2018 2019 2020 2021 2022 2023 1 Year Chg 5 Year Chg Institution Institution Enclosed				Credentials Gradual	cion studer	it success inc	uex Em	ptoyment	r wages	Turcion	Finance	Resource	
Tables Imark Summary ent Livel mer type of pring State University Select Year: Select Neport Type: 2023 FTE WTML Reset Kasas Board of Regents heroy (Ethnicity are may bred fear ing State University of the ceptorts Status erf mer Type ing State University Kasas Board of Regents Enrollment Summary (Ethnicity Academic Year 2018 Vear Year Institution Type fear ing State University Enrollment Summary (Ethnicity Academic Year 2018 Year Year Institution Type fear ing State University Enrollment Summary (Ethnicity Academic Year 2018 Year Year Institution Type fear ing State University Enrollment Summary (Ethnicity Pritteburg State University) 10,010,076 1,030 10,045 9,418 4,547 4,006 -7.454 Institution Type ing State University Enrollment Summary (Ethnicity Pritteburg State University) 10,010,016 0,481 4,939 4,738 4,547 4.006 -7.454 Intert Summary ing State University Fort Hays State University 20,123 19,570 18,85 5,635 5,456 -3.546 18,516 Wohle State University Vicines State University 10,138 10,1759 11,931 2,1252	nrollment												
Interest Summary Interest Summary Interest Summary Int Level arry pe erry rise (Struction Performancy erry rise struction performancy erry erry the struction performancy erry erry erry erry erry erry erry er		All Delivery Methods	•										
Institutionary ent Level am Type first training/ there intropy theory training/ tra	frend Tables	Select Term:	Select Year:	Select Report Type:	Select Outpu	t Type:							
Level am Type Kansas Board of Regents Browning/Tart time Status Kansas Board of Regents Browning/Tart time Status Year Interfix Sudents by Location Institution Type Institution State Universities Emoliment Summary for All Delivery Methods by Full-time Equivalency Academic Years 2018 - 2023 Year Items/Fart time Status Institution 2018 2019 2020 2021 2022 2023 I Year Chg Items/Fart time Status Institution Type Institution 2018 2019 2020 2021 2022 2022 2023 I Year Chg 5 Year Chg IObarts Institution Type Institution 2018 2019 2020 2021 2022 2023 1 Year Chg 5 Year Chg IObarts State University Institution 2018 2019 10,0375 10,430 10,165 9,481 6,865 -6,356 -12,256 Innet Summary Institution Emopris State University 20,122 12,570 18,590 17,584 17,355 -13,576 Innet Level Phytesiny of Kanasa Medical Center 2,812	Enrollment Summary	Academic Year	▶ 2023	V FTF V		···	Recet						
Institution Institution Institution Institution Institution Institution Instinstinstitution Institution	tudent Level					-	neset						
Encoliment Summary for All Delivery Methods by Full-time Equivalency Kardemic Verari 2018 - 2023 Systemwide Summary err Type registudents by Location ecplents Summary Etholing View 10 Institution Type Institution Type I	rogram Type	Kansas Board of R	legents										
Brough Iser Systemvide Summary iser Systemvide Summary imp/Part-time Status 1 strt Type 2018 2019 2020 2021 2022 2023 1 Year Chg iming/Part-time Status Institution 2 2 2018 2019 2020 2021 2022 2023 1 Year Chg 5 Year Chg iming Students by Location Exponie Fort Hay State University 4,909 4,891 4,999 4,738 4,547 4.0% -7.4% Institution Type Institution Kansas State University 20,132 19,570 18,939 18,301 17,694 17,386 -1.75% 13.26% and Type University of Kansas 6,455 6,225 6,138 5,005 5,455 5,262 -3,5% -1.25% Group University of Kansas Medical Center 2,812 2,904 2,913 2,966 2,946 -0.7% 4.8% Group Total 5,106 4,994 4,768 4,400	esidency		-	/ Full-time Equivalency									
Institution Type Institution Interview Year Interview 2018 2019 2020 2021 2022 2023 1 Year 5 Year Children Status ing Students by Location Institution Type Institution 1 2018 2019 2020 2021 2022 2023 1 Year Children Status Interview State University 4,909 4,891 4,934 4,999 4,738 4,547 4.0% 7.4% Interview State University 10,120 10,376 10,480 10,165 9,481 8,885 6.338 -12,245 Interview 6,455 6,235 6,138 5,055 5,455 5,242 -3,556 -1,756 1,358	ce/Ethnicity	Academic Years 2018	- 2023										
Present Type ing Students by Location ledplents Summary Institution Type Institution Institution Type Institution Emporia State University 4,909 4,891 4,999 4,738 4,547 4,069 7,748 Institution Type Emporia State University 4,909 4,891 4,999 4,738 4,547 4,069 7,748 Internet Summary Fort Hays State University 20,122 10,757 10,430 10,165 9,481 8,885 -6.38 -1.278 Internet Summary Kansas State University 20,122 19,570 18,939 13,301 17,694 17,386 -1.778 -1.278 Internet Summary Emporia State University of Kansas 22,452 2,204 2,209 21,403 21,227 21,504 1.388 4.385 Internet Summary Entroit Kansas State University 11,653 11,700 11,893 21,227 21,504 1.388 4.385 6.636 6,385 6,385 6,385 6,946 0.078 4.885 6.078 1.988	Group	Systemwide Summary	(
Vear Vear 2019 2020 2021 2022 2023 1 Vear Chg 5 Year Chg tecpients Summary Institution Type Institution Type Institution 5 Year Chg 2020 2021 2022 2023 1 Vear Chg 5 Year Chg ICharts Emporia State University 4,909 4,891 4,999 4,788 4,547 -4.0% -7.4% Institution Type Emporia State University 10,120 10,376 10,480 10,165 9,481 4,547 -4.0% -7.4% Intent Summary Kanass Stete University 20,123 19,700 18,398 18,301 17,694 17,386 -11.7% -13.5% -18.5% am Type University of Kanass Edical Center 2,812 2,904 2,904 2,913 2,966 2,946 -0.7% 4.8% (Ethnicity University of Kanass Vichita State University 11,563 11,700 11,888 11,758 11,913 12,326 3.5% 6.6% Gre	nder Listere (Dest store Stetue												
Students by Location decipients Summary Institution Institution Type Institution Institution State Universities Emporia State University 4,909 4,891 4,934 4,999 4,738 4,547 4,00% 7,74% Institution Type Institution State Universities Emporia State University 10,120 10,376 10,430 10,165 9,481 8,885 -6,336 -12,25% Institution Instituti						Year							
Institution Type Institution State Universities Emporie State University 4,909 4,991 4,999 4,738 4,547 -4.0% -7.4% I Charts Fort Hays State University 10,10376 10,430 10,165 9,481 8,885 -6.3% -12.2% Iment Summary Kansas State University 20,123 19,570 18,939 18,301 17,694 17,386 -1.7% -13.6% Iment Summary Pittsburg State University 6,455 6,235 6,138 5,005 5,455 5,262 -3.5% -18.5% Inversity of Kansas 22,409 22,090 2,904 2,913 2,966 2,946 -0.7% 4.3% 4.2% Februints Total 70.41 78.88 11,700 11,898 11,758 11,913 12,326 3.5% 6.6% Students by Location tecrpients Total 73,474 78,085 77,452 75,344 73,474 -2.3% -19.4% View Students by Location tecorpients						2018	2019	2020	2021	2022	2023	1 Year Chg	5 Year Chg
State Universities Emporia State University 4,909 4,891 4,994 4,999 4,738 4,547 -4.0% -7.4% ICharts Fort Hays State University 10,120 10,376 10,430 10,155 9,481 8,885 -6.336 -12.2% Imment Summary Entered Annass State University 20,123 19,570 18,939 18,301 17,694 17,386 -1.7% -13.6% am Type Pittsburg State University 6,455 6,235 6,336 5,805<	Il Recipients Summary	Institution Type	Institution										
ICharts Fort Hays State University 10,120 10,376 10,430 10,165 9,481 8,885 -6.3% -12.2% Iment Summary Kansas State University 20,123 19,570 18,939 18,301 17,694 17,386 -1.7% -13.6% am Type Pittsburg State University 6,455 6,235 6,138 5,805 5,455 5,262 -3.5% -18.5% am Type University of Kansas 22,452 22,409 22,209 21,403 21,227 21,504 13.8% -4.2% ency University of Kansas Medical Center 2,812 2,904 2,913 21,227 21,504 1.3% 4.2% ency Wichita State University 11,563 11,700 11,888 11,758 11,913 12,326 3.5% 6.6% iming Students by Location Total 5,106 4,994 4,768 4,400 4,280 4,114 -3.9% -19.4% wiew Municipal University University College 5,106 4,9	,,,,,,,,,,,,,,,,,,,,,,,,,,,,,,,,,,,,,,,					4 909	/ 001	4 924	4 000	4 729	4 547	4.086	7.496
Attains Ansas State University 20,123 19,570 18,301 17,694 17,386 -1.7% -13.6% Imment Summary ent Level am Type Pittsburg State University 6,455 6,235 6,138 5,805 5,455 5,262 -3,5% -18,5% Imment Summary ent Level am Type University of Kansas 22,452 22,409 22,209 21,403 21,227 21,504 1.3% -4,28% Immer Summary ent Type University of Kansas 2,812 2,904 2,913 2,966 2,944 -0.7% 4,88% /Ethnicity 11,563 11,700 11,898 11,758 11,913 12,326 3,5% 6,6% aroup ler Total 78,434 78,085 77,452 75,344 73,474 72,856 -0.8% -7.1% Municipal University Washburn University 5,106 4,994 4,768 4,400 4,280 4,114 -3.9% -19.4% view Earton Community College 5,165 5,483 5,071 4,799		State Oniversities									· ·		
Minicipal ymmeth 9 Pittsburg State University 6,455 6,235 6,138 5,805 5,455 5,262 -3.5% -18.5% am Type University of Kansas 22,452 22,409 22,209 21,403 21,227 21,504 1.3% -4.2% lency University of Kansas Medical Center 2,812 2,904 2,904 2,913 2,966 2,946 -0.7% 4.8% Group Wichita State University 11,563 11,700 11,898 11,758 11,913 12,326 3.5% 6.6% Group Total 78,085 77,452 75,344 73,474 72,856 -0.8% -7.1% Inter Status mint Level 5,106 4,994 4,768 4,400 4,280 4,114 -3.9% -19.4% Inter Status Total 5,106 4,994 4,768 4,400 4,280 4,114 -3.9% -21.9% wiew Community College 1,542 1,498 1,453 1,397 1,332 1,213 -8.9% -21.9% view Barton Community Colle	nd Charts			Ŷ									
am Type lency University of Kansas 22,452 22,409 22,209 21,403 21,227 21,504 1.3% -4.2% lency University of Kansas Medical Center 2,812 2,904 2,913 2,966 2,946 -0.7% 4.8% /Ethnicity shoup ler Wichts State University 11,563 11,700 11,888 11,758 11,913 12,226 3.5% 6.6% Municipal University Washburn University 70,10 78,434 78,085 77,452 75,344 73,474 72,856 -0.8% -7.1% Municipal University Washburn University 5,106 4,994 4,768 4,400 4,280 4,114 -3.9% -19.4% reging Students by Location lecipients Summary Total 5,106 4,994 4,768 4,400 4,280 4,114 -3.9% -19.4% view Community Colleges Allen Community College 1,542 1,498 1,453 1,397 1,332 1,213 -8.9% -21.3% view Barton Community College 3,812 3,767 3,750 3,469 3,094							· ·	· ·					
Lency University of Kansas Medical Center 2,812 2,904 2,913 2,966 2,946 -0.7% 4.8% /Ethnicity Municipal University of Kansas Medical Center 11,563 11,700 11,898 11,758 11,913 12,326 3.5% 6.6% Barton Community Colleges Total 78,434 78,085 77,452 75,344 73,474 72,856 -0.8% -7.1% Municipal University Washburn University 5,106 4,994 4,768 4,400 4,280 4,114 -3.9% -19.4% ring Students by Location tecipients Summary 5,106 4,994 4,768 4,400 4,280 4,114 -3.9% -19.4% view Total Total 5,106 4,994 4,768 4,400 4,280 4,114 -3.9% -19.4% view Barton Community College 1,542 1,498 1,453 1,397 1,332 1,213 -8.9% -21.3% view Barton Community College 3,812 3,767				1									
Victurizity Group ler ime/Part-time Status ent Type type Total							· ·						
Group ler Total Total Total Total Total Total Municipal University Washburn University 5,106 4,994 4,768 4,400 4,280 4,114 -3.9% -19.4% ime/Part-time Status ent Type Municipal University Washburn University 5,106 4,994 4,768 4,400 4,280 4,114 -3.9% -19.4% wiew Total 5,106 4,994 4,768 4,400 4,280 4,114 -3.9% -19.4% view Community Colleges Allen Community College 3,812 3,767 3,750 3,469 3,094 3,063 -1.0% -19.4% view Cloud County Community College 5,855 5,483 5,071 4,799 4,544 4,403 -3.1% -24.8% Cloud County Community College 1,276 1,226 1,135 1,087 1,105 1.7% -14.7% wiew Coffeyville Community College 1,276 1,229 1,199 1,049 976 987 1.1% -24.8% Cloud County Community College 1,296			· · · · · · · · · · · · · · · · · · ·	lical Center		· · ·							
er 10,134 13,033 11,432 13,344 13,444 12,345 12,344 12,344 12,345 12,344 12,345 12,344 12,345 12,344 12,345 12,344 12,345 12,344 12,345 12,344 12,345 12,344 12,345 12,344 12,345 12,345 12,345 12,344 12,345			,				· · ·			- · · ·			
Municipal University Washburn University 5,106 4,994 4,768 4,400 4,280 4,114 3.9% 19.4% ing Students by Location tecipients Summary Total 5,106 4,994 4,768 4,400 4,280 4,114 3.9% 19.4% View Community Colleges Allen Community College 1,542 1,498 1,453 1,397 1,332 1,213 8.9% -21.3% View Barton Community College 3,812 3,767 3,750 3,469 3,094 3,063 -1.0% -19.6% University Butler Community College 5,855 5,483 5,071 4,799 4,544 4,403 -3.1% -24.8% Cloud County Community College 1,276 1,229 1,199 1,049 976 987 1.1% -22.6% Colby Community College 1,296 1,427 1,286 1,135 1,087 1,105 1.7% -14.7% v.kansasregents.org Colby Community College 2,002 2,006			Iotal			78,434	78,085	//,452	75,344	/3,4/4	72,856	-0.8%	-7.1%
Intrope Total 5,106 4,994 4,768 4,400 4,280 4,114 -3.9% -19.4% iew Community Colleges Allen Community College 1,542 1,498 1,453 1,397 1,332 1,213 -8.9% -21.3% iew Barton Community College 3,812 3,767 3,750 3,469 3,094 3,063 -1.0% -19.6% Butler Community College 5,855 5,483 5,071 4,799 4,544 4,403 -3.1% -24.8% Cloud County Community College 1,276 1,229 1,199 1,049 976 987 1.1% -22.6% Coffeyville Community College 1,276 1,229 1,199 1,049 976 987 1.1% -22.6% Colloy Community College 1,276 1,229 1,199 1,049 976 987 1.1% -22.6% Colloy Community College 1,058 1,054 1,021 988 991 1,002 1.1% -5.3%	me/Part-time Status												
Community Colleges Allen Community College 1,542 1,498 1,453 1,397 1,332 1,213 -8.9% -21.3% View Barton Community College 3,812 3,767 3,750 3,469 3,094 3,063 -1.0% -19.6% View Butler Community College 5,855 5,483 5,071 4,799 4,544 4,403 -3.1% -24.8% Cloud County Community College 1,276 1,229 1,199 1,049 976 987 1.1% -22.6% Coffeyville Community College 1,276 1,229 1,199 1,049 976 987 1.1% -22.6% Colloy Community College 1,276 1,229 1,199 1,049 976 987 1.1% -22.6% Colloy Community College 1,058 1,054 1,021 988 991 1,002 1.1% -5.3% w.kansasregents.org Cowley Community College 2,002 2,006 1,921 1,856 1,701 -8.4% -15.0%	ent Type	Municipal University											
Community Colleges Allen Community College 1,542 1,498 1,453 1,397 1,332 1,213 8.9% 21.3% Barton Community College 3,812 3,767 3,750 3,469 3,094 3,063 1.0% -19.6% Butler Community College 5,855 5,483 5,071 4,799 4,544 4,403 3.1% -24.8% Cloud County Community College 1,276 1,229 1,199 1,049 976 987 1.1% -22.6% Coffeyville Community College 1,276 1,229 1,199 1,049 976 987 1.1% -22.6% Coffeyville Community College 1,296 1,427 1,286 1,135 1,087 1,105 1.7% -14.7% w.kansasregents.org Colby Community College 1,058 1,054 1,021 988 991 1,002 1.1% -5.3% Dodge City Community College 2,002 2,006 1,921 1,855 1,701 -8.4% -15.0%	ring Students by Location		Total			5,106	4,994	4,768	4,400	4,280	4,114	-3.9%	-19.4%
View Barton Community College 3,812 3,767 3,750 3,469 3,094 3,063 -1.0% -19.6% Butler Community College 5,855 5,483 5,071 4,799 4,544 4,403 -3.1% -24.8% Cloud County Community College 1,276 1,229 1,199 1,049 976 987 1.1% -22.6% Coffeyville Community College 1,296 1,427 1,286 1,135 1,087 1,105 1.7% -14.7% Vansaregents.org Colby Community College 1,058 1,054 1,021 988 991 1,002 1.1% -5.3% Vansaregents.org Cowley Community College 2,002 2,006 1,921 1,895 1,856 1,701 -8.4% -15.0%	Recipients Summary												
View Butler Community College 5,855 5,483 5,071 4,799 4,544 4,403 24.8% Cloud County Community College 1,276 1,229 1,199 1,049 976 987 1.1% 22.6% Coffeyville Community College 1,296 1,427 1,286 1,135 1,087 1,105 1.7% -14.7% Mary and Notes Colby Community College 1,058 1,054 1,021 988 991 1,002 1.1% -5.3% w.kansasregents.org Cowley Community College 2,002 2,006 1,921 1,895 1,856 1,701 -8.4% -15.0% Dodge City Community College 1,312 1,174 1,061 1,107 1,237 1,234 -0.2% -5.9%		Community Colleges	Allen Community College	•		1,542	1,498	1,453	1,397	1,332	1,213	-8.9%	-21.3%
Butter Community College 5,855 5,483 5,071 4,799 4,544 4,403 3.1% 24.8% Cloud County Community College 1,276 1,229 1,199 1,049 976 987 1.1% -22.6% Coffeyville Community College 1,296 1,427 1,286 1,135 1,087 1,105 1.7% -14.7% sary and Notes Colby Community College 1,058 1,054 1,021 988 991 1,002 1.1% -5.3% w.kansasregents.org Cowley Community College 2,002 2,006 1,921 1,895 1,856 1,701 -8.4% -15.0% Dodge City Community College 1,312 1,174 1,061 1,107 1,237 1,234 -0.2% -5.9%			Barton Community Colleg	ge		3,812	3,767	3,750	3,469	3,094	3,063	-1.0%	-19.6%
Coffeyville Community College 1,296 1,427 1,286 1,135 1,087 1,105 1.7% -14.7% ary and Notes Colby Community College 1,058 1,054 1,021 988 991 1,002 1.1% -5.3% v.kansasregents.org Cowley Community College 2,002 2,006 1,921 1,895 1,856 1,701 -8.4% -15.0% Dodge City Community College 1,312 1,174 1,061 1,107 1,237 1,234 -0.2% -5.9%	view		Butler Community Colleg	e		5,855	5,483	5,071	4,799	4,544	4,403	-3.1%	-24.8%
ary and Notes Colby Community College 1,058 1,054 1,021 988 991 1,002 1.1% -5.3% V.kansasregents.org Cowley Community College 2,002 2,006 1,921 1,895 1,856 1,701 -8.4% -15.0% Dodge City Community College 1,312 1,174 1,061 1,107 1,237 1,234 -0.2% -5.9%			Cloud County Community	y College		1,276	1,229	1,199	1,049	976	987	1.1%	-22.6%
Kansasregents.org Cowley Community College 2,002 2,006 1,921 1,895 1,856 1,701 -8.4% -15.0% Dodge City Community College 1,312 1,174 1,061 1,107 1,237 1,234 -0.2% -5.9%			Coffeyville Community Co	ollege		1,296	1,427	1,286	1,135	1,087	1,105	1.7%	-14.7%
V.kansasregents.org Cowley Community College 2,002 2,006 1,921 1,895 1,856 1,701 8.4% 15.0% Dodge City Community College 1,312 1,174 1,061 1,107 1,237 1,234 -0.2% -5.9%	ary and Notes		Colby Community College	e		1,058	1,054	1,021	988	991	1,002	1.1%	-5.3%
Dodge City Community College 1,312 1,174 1,061 1,107 1,237 1,234 -0.2% -5.9%			Cowley Community Colle	ge		2,002	2,006	1,921	1,895	1,856	1,701	-8.4%	-15.0%
			Dodge City Community C	ollege		1,312	1,174	1,061	1,107	1,237	1,234	-0.2%	-5.9%
Fort Scott Community College 1,280 1,292 1,276 1,151 1,146 1,074 -6.3% -16.1%			Fort Scott Community Co	llege		1,280	1,292	1,276	1,151	1,146	1,074	-6.3%	-16.1%



ktip.kansasregents.org

Kansas Training Information Program

Annual Reports	Select Career Cluster / Academic Discipline	Select Award Lev	el:	Select Yea	ar:	Select Output T	ype:					
	Manufacturing 🗸 🗸	Assoc/Cert	~	2022	~	HTML	~	Reset				
Summary Tables Enrollment Summary Performance Summaries by Academic Discipline by Institution by Program Name Performance Details	Kansas Board of Regents Kansas Training Information Program (K-TIP) Program Performance Summary by Program Name and for Manufacturing by Assoc/Cert Level Academic Year 2022	CIP Code										
by Select Academic Discipline											Average	Median
by All Academic Disciplines					Total #		Total #		Total #	Total #	Wage: Graduates	Wage:
by Select Institution by All Institutions					Declared	Total #	Pursuing Additional	Total #	Graduates	Graduates Exited and	Exited and	Graduates Exited and
by All Institutions	Program Name		CIP C	ode	Majors	Concentrators	Education	Graduates	Exited	Employed	Employed	Employed
	Electrical, Electronic, And Communications Engineering	Technology/Te	15.03	03	43	31	16	12	12	11	\$54,435	\$61,969
	Robotics Technology/Technician		15.04	105	20	15	9	6	6	6	\$41,085	\$46,738
KTIP Description	Electromechanical Technologies/Technicians, Other		15.04	99	41	32	9	31	27	25	\$31,545	\$28,615
User Guide	Plastics And Polymer Engineering Technology/Technician	n	15.06	507	31	24	6	18	14	13	\$45,705	\$44,618
Glossary and Notes	Metallurgical Technology/Technician		15.06	511	22	19	13	6	5	٨	۸	۸
	Industrial Technology/Technician		15.06	512	74	21	39	10	5	5	\$28,745	\$26,226
	Manufacturing Engineering Technology/Technician		15.06	513	58	33	27	13	10	9	\$59,145	\$62,104
	Industrial Production Technologies/Technicians, Other		15.06	99	14	12	۸	11	10	7	\$60,987	\$62,418
	Quality Control Technology/Technician		15.07	/02	7	6	^	^	٨	٨	۸	۸
	Aeronautical/Aerospace Engineering Technology/Techni	ician	15.08	801	39	33	8	23	19	17	\$47,863	\$43,593
	Computer Engineering Technology/Technician		15.12	201	15	7	9	^	٨	٨	۸	٨
	Drafting And Design Technology/Technician, General		15.13	801	60	42	34	24	15	12	\$39,940	\$45,036
	Cad/Cadd Drafting And/Or Design Technology/Technicia	in	15.13	302	187	119	105	40	31	28	\$35,278	\$35,154
	Industrial Radiologic Technology/Technician		41.02	204	195	140	82	49	43	41	\$49,024	\$43,511
	Chemical Process Technology		41.03	303	۸	۸	^	^	٨	۸	۸	^
	Electrical/Electronics Equipment Installation And Repair	Technology/	47.01	101	115	59	55	27	25	17	\$55,096	\$49,130
www.kansasregents.org	Industrial Electronics Technology/Technician		47.01	.05	13	7	7	7	٨	۸	۸	^
	Appliance Installation And Repair Technology/Technician	n	47.01	06	۸	۸	۸	٨	٨	۸	۸	٨
	Industrial Mechanics And Maintenance Technology/Tech	hnician	47.03	303	102	82	64	19	15	15	\$63,957	\$58,813
	Parts And Warehousing Operations And Maintenance Technology/Technici		47.04	109	10	۸	۸	۸	^	^	۸	۸



Transferks.kansasregents.org



Iome Transfer Courses Resources

KANSAS PUBLIC POSTSECONDARY TRANSFER COURSE SELECTIONS

SUBJECT/DISCIPLINE:	SYSTEMWIDE TRANSFER (SWT) COURSE TIT	LE:	INSTITUTION:		REPORT FORMAT OPTIONS:	
ACCOUNTING V	ALL	~	ALL	∨	HTML	~

KANSAS BOARD OF REGENTS

KANSAS PUBLIC POSTSECONDARY TRANSER COURSE LISTING SELECTED FILTERS: DISCIPLINE=ACCOUNTING, KRSN COURSE=, INSTITUTION=

	SUBJECT / DISCIPLINE	SWT CODE	SWT COURSE TITLE	INSTITUTION	INSTITUTION COURSE TITLE	COURSE ID & HOURS	CORE OUTCOMES
Ľ	ACCOUNTING	ACC1010	FINANCIAL ACCOUNTING	ALLEN COMMUNITY COLLEGE	FINANCIAL ACCOUNTING	BUS210 (3 Hours)	ACC1010.pdf
	ACCOUNTING	ACC1010	FINANCIAL ACCOUNTING	BARTON COMMUNITY COLLEGE	ACCOUNTING I & ACCOUNTING II	ACCT1614 (3 Hours) AND ACCT1616 (3 Hours)	ACC1010.pdf
	ACCOUNTING	ACC1010	FINANCIAL ACCOUNTING	BUTLER COMMUNITY COLLEGE	ACCOUNTING 1 & ACCOUNTING 2	BA 126 (3 Hours) AND BA 127 (3 Hours)	ACC1010.pdf
	ACCOUNTING	ACC1010	FINANCIAL ACCOUNTING	BUTLER COMMUNITY COLLEGE	FINANCIAL ACCOUNTING	BA 130 (4 Hours)	ACC1010.pdf
	ACCOUNTING	ACC1010	FINANCIAL ACCOUNTING	CLOUD COUNTY COMMUNITY COLLEGE	ACCOUNTING I & ACCOUNTING II	BE161 (3 Hours) AND BE162 (3 Hours)	ACC1010.pdf
	ACCOUNTING	ACC1010	FINANCIAL ACCOUNTING	COFFEYVILLE COMMUNITY COLLEGE	FINANCIAL ACCOUNTING	BUSN 171 (3 Hours)	ACC1010.pdf
	ACCOUNTING	ACC1010	FINANCIAL ACCOUNTING	COLBY COMMUNITY COLLEGE	ACCOUNTING I & ACCOUNTING II	AC177 (3 Hours) AND AC178 (3 Hours)	ACC1010.pdf
	ACCOUNTING	ACC1010	FINANCIAL ACCOUNTING	COWLEY COMMUNITY COLLEGE	FINANCIAL ACCOUNTING	ACC1162 (4 Hours)	ACC1010.pdf
	ACCOUNTING	ACC1010	FINANCIAL ACCOUNTING	COWLEY COMMUNITY COLLEGE	PRINCIPLES OF ACCOUNTING I & PRINCIPLES OF ACCOUNTING II	ACC1150 (3 Hours) AND ACC1160 (3 Hours)	ACC1010.pdf
	ACCOUNTING	ACC1010	FINANCIAL ACCOUNTING	DODGE CITY COMMUNITY COLLEGE	FINANCIAL ACCOUNTING	BUS 130 (3 Hours)	ACC1010.pdf
	ACCOUNTING	ACC1010	FINANCIAL ACCOUNTING	EMPORIA STATE UNIVERSITY	ACCT FOR OPERATING ACTIVITIES	AC223 (3 Hours)	ACC1010.pdf
	ACCOUNTING	ACC1010	FINANCIAL ACCOUNTING	FLINT HILLS TECHNICAL COLLEGE	ACCOUNTING II & BUSINESS ACCOUNTING	BUS 233 (3 Hours) AND BUS 113 (3 Hours)	ACC1010.pdf
	ACCOUNTING	ACC1010	FINANCIAL ACCOUNTING	FORT HAYS STATE UNIVERSITY	PRINCIPLES OF ACCOUNTING I	ACCT203 (3 Hours)	ACC1010.pdf
	ACCOUNTING	ACC1010	FINANCIAL ACCOUNTING	FORT SCOTT COMMUNITY COLLEGE	FINANCIAL ACCOUNTING	BUS2013 (3 Hours)	ACC1010.pdf
	ACCOUNTING	ACC1010	FINANCIAL ACCOUNTING	GARDEN CITY COMMUNITY COLLEGE	ACCOUNTING I & ACCOUNTING II	ACCT-102 (3 Hours) AND ACCT-103 (3 Hours)	ACC1010.pdf
	ACCOUNTING	ACC1010	FINANCIAL ACCOUNTING	HIGHLAND COMMUNITY COLLEGE	ACCOUNTING I & ACCOUNTING II	BUS103 (3 Hours) AND BUS105 (3 Hours)	ACC1010.pdf
	ACCOUNTING	ACC1010	FINANCIAL ACCOUNTING	HIGHLAND COMMUNITY COLLEGE	FINANCIAL ACCOUNTING	BUS200 (4 Hours)	ACC1010.pdf
	ACCOUNTING	ACC1010	FINANCIAL ACCOUNTING	HUTCHINSON COMMUNITY COLLEGE	ACCOUNTING I & ACCOUNTING II	BU101 (3 Hours) AND BU102 (3 Hours)	ACC1010.pdf
	ACCOUNTING	ACC1010	FINANCIAL ACCOUNTING	INDEPENDENCE COMMUNITY COLLEGE	FINANCIAL ACCOUNTING	ACC1043 (3 Hours)	ACC1010.pdf
	ACCOUNTING	ACC1010	FINANCIAL ACCOUNTING	INDEPENDENCE COMMUNITY COLLEGE	FINANCIAL ACCOUNTING	ACC1044 (4 Hours)	ACC1010.pdf
	ACCOUNTING	ACC1010	FINANCIAL ACCOUNTING	JOHNSON COUNTY COMMUNITY COLLEGE	ACCOUNTING I & ACCOUNTING II	ACCT 121 (3 Hours) AND ACCT 122 (3 Hours)	ACC1010.pdf
	ACCOUNTING	ACC1010	FINANCIAL ACCOUNTING	KANSAS CITY KANSAS COMMUNITY COLLEGE	ACCOUNTING I & ACCOUNTING II	BUSN0101 (3 Hours) AND BUSN0102 (3 Hours)	ACC1010.pdf
	ACCOUNTING	ACC1010	FINANCIAL ACCOUNTING	KANSAS STATE UNIVERSITY	ACCTG FOR INV & FIN	ACCTG241 (3 Hours)	ACC1010.pdf
	ACCOUNTING	ACC1010	FINANCIAL ACCOUNTING	LABETTE COMMUNITY COLLEGE	FINANCIAL ACCOUNTING	ACCT 112 (3 Hours)	ACC1010.pdf
	ACCOUNTING	ACC1010	FINANCIAL ACCOUNTING	MANHATTAN AREA TECHNICAL COLLEGE	FINANCIAL ACCOUNTING	ACC 120 (3 Hours)	ACC1010.pdf
	ACCOUNTING	ACC1010	FINANCIAL ACCOUNTING	NEOSHO COUNTY COMMUNITY COLLEGE	FINANCIAL ACCOUNTING	ACCT 201 (3 Hours)	ACC1010.pdf
	ACCOUNTING	ACC1010	FINANCIAL ACCOUNTING	NORTH CENTRAL KANSAS TECHNICAL COLLEGE	FINANCIAL ACCOUNTING I	BT103 (3 Hours)	ACC1010.pdf
	ACCOUNTING	ACC1010	FINANCIAL ACCOUNTING	NORTHWEST KANSAS TECHNICAL COLLEGE	PRINCIPLES OF ACCOUNTING I (FINANCIAL)	BA 235 (4 Hours)	ACC1010.pdf
	ACCOUNTING	ACC1010	FINANCIAL ACCOUNTING	PITTSBURG STATE UNIVERSITY	FINANCIAL ACCOUNTING	ACCTG-201 (3 Hours)	ACC1010.pdf
	ACCOUNTING	ACC1010	FINANCIAL ACCOUNTING	PRATT COMMUNITY COLLEGE	ACCOUNTING I & ACCOUNTING II	ACC177 (3 Hours) AND ACC178 (3 Hours)	ACC1010.pdf
	ACCOUNTING	ACC1010	FINANCIAL ACCOUNTING	SALINA AREA TECHNICAL COLLEGE	FINANCIAL ACCOUNTING I & FINANCIAL ACCOUNTING II	BAT 192 (3 Hours) AND BAT 196 (3 Hours)	ACC1010.pdf
	ACCOUNTING	ACC1010	FINANCIAL ACCOUNTING	SEWARD COUNTY COMMUNITY COLLEGE	ACCOUNTING I & ACCOUNTING II	AC1203 (3 Hours) AND AC1213 (3 Hours)	ACC1010.pdf

military.kansasregents.org



WELCOME TO THE MILITARY ARTICULATION PORTAL

The Kansas Credit for Prior Learning Task Force works closely with the Kansas Collaborative on Military Credit and other groups to make recommendations for evaluating and awarding credit for military training. This free interactive search tool can be used by Veterans and Servicemembers to review credit for prior military learning offered by Kansas public postsecondary institutions.

			Sea	rch -								
	Select a Brar	nch of Service	Choose a Se	arch Met	hod		Select a	Service Le	evel			
	ARMY	•	OCCUPATIONS		•	SELECT	SERVICE	LEVEL		•		
Show v entries	Click on an I	Occupational Special	ty below to review pos			redit for th	nat occupa	ational train Copy	ing Excel	CSV	PDF	Print
INSTITUT	ions 🔶	OCCUPA	TIONAL SPECIALTY	¢	L	EVEL	\$	н	OURS	¢	MORE	NFO
Search Institutions		Search Occupati	onal Specialty		Search Le	evel		Search Ho	ours			
Labette Commu	nity College	(11)	B) Infantryman			10			1		Website Phone: (6 122	20) 820-
Labette Commu	nity College	(11)	B) Infantryman			20			1		Website Phone: (6	



KS Degree Stats



- Link to KS DegreeStats: <u>https://ksdegreestats.org/program_search.jsp</u>
- Aimed at helping students choose the right institution and degree program based on specific costs and earnings data.
- Updated annually with data from Kansas public universities and colleges.
- Provides cost data including Resident Tuition, Fees, Room and Board, and Books and Supplies for each undergraduate program.
- Reports typical time to complete degrees and funding sources like Scholarships, Grants, Loans, and Personal Investment.
- Partners with Kansas and Missouri Departments of Labor for Wage Information of graduates.
- Offers tools to calculate Total Loan Debt, Total Degree Investment, Estimated Monthly Payment, and % of Expected Annual Earnings.
- Does not cover postsecondary certificate programs; refer to Kansas Training Information Program (K-TIP) for wage outcomes.



SKSDegreeStats.org



Back to KansasRegents.org
DegreeStats Search

WELCOME

This interactive online tool reviews cost and earnings data from real graduates for each undergraduate degree program offered at a public university or college in Kansas. With hundreds of degree programs available, there are many factors to consider when selecting the institution and the degree program that are the best match for you. Explore this site to learn more about the specific costs of each undergraduate degree program offered in Kansas, and the earnings those graduates are making today.

Search									
Choose an institution	Choose a degree title	Keyword search	Submit Search						
Search Results									

lick on the Degree Title below to review the Kansas DegreeStats for that program, or select up to 3 to compare and click Compare Degree Programs at the bottom.

Show					Com	Fuel	CSV	PDF	Print
25	•				Сору	Excel	CSV	PDF	Print
entries									

Compare Up to 3	Institutions 🔶	Degree Title 🔺	Award 🔶	Required Hours 🗳
	Search Institutions	Search Degree Title	Search Awards	Search Hours
	Kansas City Kansas Community College	AA (TRANSFER DEGREE)	Associate Degree - AA	60
	Labette Community College	AA (TRANSFER DEGREE)	Associate Degree - AA	60
	Cowley Community College	AA TRANSFER PROGRAM - SOCIAL WORK	Associate Degree - AA	62
	Allen Community College	AA TRANSFER PROGRAM-EARLY CHILDHOOD EDUCATION	Associate Degree - AA	60
	Allen Community College	AA, AS, AGS DEGREES (TRANSFER DEGREES)	Associate Degree - AA	60
	Allen Community College	AA, AS, AGS DEGREES (TRANSFER DEGREES)	Associate Degree - AS	60

Sample Degree Stats Classroom Lesson

KSDegreeStats.org

SEARCH | ABOUT | HOW TO USE THIS SITE





KSDegreeStats.org

SEARCH | ABOUT | HOW TO USE THIS SITE

Back to KansasRegents.org > DegreeStats Search > How to use this site

How to Use this Site

This interactive online tool reviews cost and earnings data from real graduates for each undergraduate degree program offered at a public university or college in Kansas.

Information for Students & Parents: Thank you for visiting our website. Published here for consideration by you and your child are data on the typical costs and funding sources experienced by students who completed the listed degree program. Of course, not all students have exactly the same experience. But as you will see, different degree programs have different costs, different scholarship and grant opportunities, and take different lengths of time to complete, depending on the type of program it is and the type of university or college offering it. Using this website you can also find wage information and see calculated 'loan repayment' and 'total degree investment' estimates for graduates of the listed degree program.

Kansas DegreeStats was created to provide comprehensive cost and earnings data to your family for each undergraduate degree program offered at a public university or college in Kansas, based on the financial experiences of real graduates from these programs. The data compiled here are archival and do not reflect a program's rates for any upcoming academic term. To learn more about Tuition & Fees, On-Campus Housing Rates, available Scholarships and Grants, and other important information about any degree program listed in this tool, please visit that institution's website.

Information for Counselors & Mentors: Published here for consideration by you and the student you are helping are data on the typical costs and funding sources experienced by students who completed the listed degree program. Of course, not all students have exactly the same experience. But as you will see, different degree programs have different costs, different scholarship and grant opportunities, and take different lengths of time to complete, depending on the type of program it is and the type of university or college offering it. Using this website you can also find wage information and see calculated 'loan repayment' & 'total degree investment' estimates for graduates of the listed degree program.

Kansas DegreeStats was created to provide comprehensive cost and earnings data for each undergraduate degree program offered at a public university or college in Kansas, based on the financial experiences of real graduates from these programs.

The tool has been built to enable and facilitate sharing information. Search Results can be exported using the buttons located above the table, including 'Copy,' 'Excel,' 'CSV,' 'PDF,' and 'Print'. Each DegreeStats page has a unique URL address, so it can be copied and shared.

Please take into consideration when advising a prospective student: the data compiled here are archival and do not reflect a program's rates for any upcoming academic term. To learn more about Tuition & Fees, On-Campus Housing Rates, available Scholarships and Grants, and other important information about any degree program listed in this tool, please visit that institution's website.

Read on below to review how to use this website.

STEP 1: Search

There are three ways to begin your search:

Choose an institution – by selecting any one of the 33 public universities or colleges in Kansas from the list provided, you will narrow your search results to the degree programs offered only at that institution. Narrow your search further by selecting a degree title from the 'Choosing a degree title' field or by adding a Keyword search before clicking 'Submit Search.' Otherwise review the Search Results provided. Adjust the number of entries displayed by selecting 10, 25, 50, or All.

Choose a degree title - by selecting any of titles listed, you can narrow your search results to similar degree programs, and your search results will include anywhere a degree

C KSDegreeStats.org



Primary Population of Students

Graduates from Kansas public undergraduate degree programs, enrolled during the most recent two academic years, who were classified as Kansas residents for tuition purposes. Residency for tuition purposes is further defined by K.S.A. 76-729 for state universities, and K.S.A. 71-406 and K.S.A. 71-407 for community colleges. (Technical colleges do not have residency requirements outlined in statute.)

Degree Program Combinations

In order to preserve statistical reliability standards in cases where there are small numbers of graduates from some degree programs, up to five years of data for graduates from the two most recent years are included in this tool. In some cases, when there exist few graduates in a given degree program, it was necessary to combine degree programs with others from the same family or discipline using the national NCES CIP standard classification system. In these cases, the actual degree program title is displayed in the search feature and the resulting page may display calculated amounts indicative of a program family combination. In this situation, a note to indicate that related degree programs were combined will be displayed at the bottom of the resulting page.

Annual Cost of Degree

For each category, the median value of graduates' annualized averages, CPI adjusted to current dollars, as reported by each institution in the KHEDS Student Costs file for that degree program or related degree program graduates.

Tuition: The tuition amount divided by the number of credit hours enrolled multiplied times 30 to calculate a full-time annual rate [(SC.TUITION / RG.SEC_HRS) * 30].

Fees: The instructional and required fees amount divided by the number of credit hours enrolled multiplied times 30 [((SC.IFEE+SC.RFEE) / RG.SEC_HRS) * 30].

Books and Supplies: The amount of books and supplies divided by the number of credit hours enrolled multiplied times 30 [(SC.BOOKS / RG.SEC_HRS) * 30].

Room and Board: The amount of room and board divided by the number of months enrolled times 10 [((SC.ROOM+SC.BOARD) / TOTAL MONTHS * 10].

Total Annual Cost (estimated): Sum of the Individual Values Tuition, Fees, Books and Supplies, Room and Board.

Estimated Cost: The estimated cost of the degree over time, based on the Total Annual Cost * the Number of Years displayed, which has been adjusted for Inflation using a rate of CPI + 2%, currently 4.7% + 0.02 = 6.7%.

Number of Years: The Number of Years for two-year preparatory programs has been defaulted to "two." For four-year degree programs, the number of years is calculated as the median of the credit hours associated with the final degree plus any transfer credit hours divided by 30 as reported in the KHEDS Completions and Transfers files of degree program or related degree program graduates [(CM.FINAL_GPA_CREDIT_HRS – CM.TRANS_UG_CREDIT_HRS_GPA + TR.TRANS_UG_CREDIT_HRS) / 30].

Annual Source of Investment

For each category, the median value of graduates' annualized averages, CPI adjusted to current dollars, as reported by each institution in the KHEDS Student Financing file for that degree program or related degree program graduates disbursed each type of aid.

Scholarships and Grants: The median dollar value of scholarships and grants disbursed to graduates of the program divided by the number of credit hours enrolled multiplied times 30 [(SF.DSB_AMT/RG.SEC_HRS) * 30] where F_TYPE in ('S' 'R' 'V' 'G'). Includes Waivers and Tuition Reductions.

Loans: The median dollar value of loans disbursed to graduates of the program divided by the number of months enrolled times 10 [(SF.DSB_AMT / TOTAL MONTHS) * 10]) where F_TYPE = 'L' and F_AWARD \diamond 'PLUS'. Excludes Parent Loans.

Other Funding Sources: This is an input field added to ensure flexibility for inclusion of other sources of investment as expected by the user. Dollars entered reduces personal investment displayed.

Personal Investment: Total annual cost minus Scholarships and Grants, Loans, and Other Funding Sources. Negative values are converted to zero.

Total Annual Investment from All Sources: The sum of Scholarships and Grants, Loans, Other Funding Sources, and Personal Investment.

KSDegreeStats.org



Results generated with a Keyword Search for "Biology."





WELCOME

Show

All entries

This interactive online tool reviews cost and earnings data from real graduates for each undergraduate degree program offered at a public university or college in Kansas. With hundreds of degree programs available, there are many factors to consider when selecting the institution and the degree program that are the best match for you. Explore this site to learn more about the specific costs of each undergraduate degree program offered in Kansas, and the earnings those graduates are making today.

Search								
Choose a degree title	Keyword search							
ALL 🔻	Biology	Submit Search						
Search	Results							
	Choose a degree title							

Click on the Degree Title below to review the Kansas DegreeStats for that program, or select up to 3 to compare and click Compare Degree Programs at the bottom.

Сору	Excel	CSV	PDF

Print

Compare Up to 3	Institutions 🔶	Degree Title 🗍	Award 👻	Required Hours 🗍
	Search Institutions	Search Degree Title	Search Awards	Search Hours
	Emporia State University	BIOLOGY	Bachelor Degree - BSE	120
	University of Kansas	APPLIED BIOLOGICAL SCIENCES	Bachelor Degree - BS	120
	Emporia State University	BIOCHEMISTRY AND MOLECULAR BIOLOGY	Bachelor Degree - BS	120
	Wichita State University	BIOLOGICAL SCIENCES	Bachelor Degree - BS	120
	Fort Hays State University	BIOLOGY	Bachelor Degree - BS	120
	Pittsburg State University	BIOLOGY	Bachelor Degree - BS	120
	Emporia State University	BIOLOGY	Bachelor Degree - BS	120
	Washburn University	BIOLOGY	Bachelor Degree - BS	120
	Kansas State University	BIOLOGY	Bachelor Degree - BS	120
	University of Kansas	ECOLOGY, EVOLUTION, AND ORGANISMAL BIOLOGY	Bachelor Degree - BS	120





Degree Title: ACCOUNTING Award: Bachelor Degree - BBA

Required Hours: 120

Definition: A program that prepares individuals to practice the profession of accounting and to perform related business functions. Includes instruction in accounting principles and theory, financial accounting, managerial accounting, cost accounting, budget control, tax accounting, legal aspects of accounting, auditing, reporting procedures, statement analysis, planning and consulting, business information systems, accounting research methods, professional standards and ethics, and applications to specific for-profit, public, and non-profit organizations.

Annual Cost of Degree		
Cost Category		
Resident Tuition	\$6,120	
Fees	\$1,918	
Room and Board	\$8,369	
Books and Supplies	\$1,088	
Total Annual Cost (estimated)	\$17,495	
Estimated Total Cost Over: 5 🔻 Years	\$106,809	

Funding Sources	
Scholarships and Grants	\$ 5399
Loans	\$ 732
Other Funding Sources	\$
Personal Investment	\$4,77
Total Annual Investment from All Sources	\$17,49

Wage Information	
% of Program Graduates Employed in the Region	80%
Median Earnings of Program Graduates in Region	
Upon Entry	\$47,763
After 5 years	\$57,440
Or Choose your Own Earnings:	\$ 47763
More »	

Loan Debt O Degree Investment \$36,6				
Interest Rate:		5.50		
Number of Years of Repayment	Estimated Monthly Payment	% of Expected Annual Earnings		
10	\$397	10%		
15	\$299	8%		
20	\$252	6%		
25	\$225	6%		
30	\$208	5%		

Source: Kansas Board of Regents KHEDS AY Collection; Labor Wage Records from Kansas and Missouri

Click here to get a personal estimate from the Net Price Calculator. Click here to use the Federal Loan Repayment Estimator. Click here to visit the Federal College Scorecard.



Note: When calculating "Total Degree Investment" the terms of repayment are expanded to include Loans plus a student's Personal Investment and any Other Funding Sources added above, and adjusts the reported Estimated Monthly Repayment to include these additional funding sources.





SEARCH | ABOUT | HOW TO USE THIS SITE

Back to KansasRegents.org
DegreeStats Search
Compare DegreeStats

	 DegreeStats Comparison Re 	PRINT	
Annual Cost of Degree	<u>Emporia State University</u> <u>ACCOUNTING</u> Bachelor Degree - BSB	<u>Pittsburg State University</u> <u>ACCOUNTING</u> Bachelor Degree - BBA	<u>Johnson County Community</u> <u>College</u> <u>ACCOUNTING</u> Associate Degree - AAS
Resident Tuition	\$ 5,610	\$ 6,120	\$ 2,587
Fees	\$ 2,298	\$ 1,918	\$ 530
Room and Board	\$ 10,158	\$ 8,369	\$ 11,365
Books and Supplies	\$ 1,080	\$ 1,088	\$ 2,163
Total Annual Cost (estimated)	\$ 19,146	\$ 17,495	\$ 16,645

Annual Source of Investment			
Scholarships and Grants	\$ 5,951	\$ 5,399	\$ 4,004
Loans	\$ 6,501	\$ 7,322	\$ 4,607
Personal Investment	\$ 6,694	\$ 4,774	\$ 8,034
Total Annual Investment from all Sources	\$ 19,146	\$ 17,495	\$ 16,645

Total Cost of Degree (estimated)	\$ 88,857 Based on 4 years	\$ 81,194 Based on 4 years	\$ 34,955 Based on 2 years
Wage Information			
% of Program Graduates Employed in the Region	84 %	80 %	85 %
Median Annual Earnings of Graduates Upon Entry	\$40,178	\$47,763	\$43,224
Median Annual Earnings of Graduates After 5 Years	\$70,289	\$57,440	\$53,252

Loan Repayment at 5.50% Interest Rate		Debt: \$ 26,004 on 4 years		Debt: \$ 29,288 on 4 years		Debt: \$ 9,214 on 2 years
Number of Years of Repayment	Estimated Monthly Payment	% of Expected Annual Earnings	Estimated Monthly Payment	% of Expected Annual Earnings	Estimated Monthly Payment	% of Expected Annual Earnings
10	\$ 282	8%	\$ 318	8%	\$ 100	3%
15	\$ 212	6%	\$ 239	6%	\$ 75	2%
20	\$179	5%	\$ 201	5%	\$ 63	2%
25	\$ 160	5%	\$ 180	5%	\$ 57	2%
30	\$ 148	4%	\$ 166	4%	\$ 52	1%

KSDegreeStats.org



Systemwide Transfer



Systemwide Transfer

- Link to Systemwide Transfer: <u>https://www.kansasregents.org/academic_affairs/transfer-articulation</u>
- 120 General Education & Introductory Program Courses



KANSAS BOARD OF REGENTS Systemwide Transfer Courses June 2024

The Kansas Board of Regents approved the Systemwide Transfer (SWT) courses listed below. Faculty representatives develop and update the learning outcomes for all the courses. A student who successfully completes any of these courses at a Kansas public university, community college, or technical college will be able to transfer the course to any Kansas public postsecondary institution offering an equivalent course.

Additional courses may also be eligible for transfer. Please contact the Registrar's Office of your university or college for more information. Students are responsible for becoming acquainted with the program & degree requirements of the institution to which they expect to transfer.

Accounting:	Financial Accounting, Managerial Accounting
Anthropology:	Introduction to Cultural Anthropology, Introduction to Linguistic Anthropology
Art:	Art Appreciation, Art History I, Art History II, Art in the Elementary Classroom, Introduction to Drawing, Two Dimension Design, Three Dimension Design
Biology:	General Biology & Lab for Non-majors, Biology I & Lab for Majors, Biology II & Lab for Majors,







- Link to Transfer KS: <u>https://submission.kansasregents.org/ibi_apps/portal/BIP_Public2/SWT</u>
- Transfer Kansas portal contains Systemwide Transfer (SWT) courses approved by Kansas Board of Regents.
- Faculty are responsible for developing and updating learning outcomes for SWT courses.
- SWT courses can be transferred to any Kansas public institution that offers an equivalent course.
- Whether lower division SWT courses count toward upper division credit hours is decided by the receiving institution.
- Once approved, course outcomes are reviewed by faculty every 5 years.



Math Pathways



- Math Pathways Aligning math general education courses to fit academic programs:
 - college algebra
 - contemporary math
 - elementary statistics
- Standardizing course placement criteria across the system (for gateway math AND English)
- Corequisite developmental support (for gateway math AND English)



Math Pathways Timeline

Year of Activity	Project Steps
AY 24 • Fall 23-Spring 24	 Professional Development and Preparation Revisiting SWT Statistics and Contemporary Math Course Student Learning Outcomes on October 6, 2023. Finish Aligning Math Pathways Creating Systemwide Course Placement Standards
AY 25 • Fall 24-Spring 25	 Course Development and Preparation KBOR-Sponsored Professional Development Institutions design corequisite support sections Institutions design math pathway courses (as needed)
AY 26 • Fall 25-Spring 26	 Soft Launch Offer at least one section of each gateway math course that applies to degrees on its campus for Fall 2025 and Spring 2026 Offer at least one section of corequisite math support developmental education for each gateway math course that applies to degrees on its campus for Fall 2025 and Spring 2026.
AY 27 • Fall 26-Spring 27	 Full-Scale Use Systemwide Course Placement Measures Full Scale Corequisite Math Remediation Full Scale Math Pathways



Apply Free Days

Kansas Apply Free Days No application fee from Monday, October 7-Wednesday, October 9

Which Kansas Residents are Eligible?

- First time Freshman? Yes
- Adult Learners? Yes
- Students on F/R Lunch? Yes
- Students not on F/R Lunch? Yes
- Transfer & Returning Students? Yes
- Students applying for certificate programs? Yes
- Students applying for nursing programs (mid-degree)? No
- Students applying for graduate programs? No

Kansas Residents who wish to seek admission to a Kansas public or private^{*} college or university are eligible to submit undergraduate or general admission applications for free on October 7-9, 2024.

*some for-profit Kansas private colleges may choose not to participate





Career and Technical Education Resources

CTE Statewide Articulation Agreements

Link to Articulation Agreements: <u>https://www.ksde.org/Agency/Division-of-Learning-Services/Career-Standards-and-Assessment-Services/CSAS-Home/Career-Technical-Education-CTE/Statewide-Articulation-Agreements-Page</u>

Statewide Articulation Agreement Categories

All Items (197)	Barton Community College (35)	Butler Community College (4)
Cloud County Community College (14)	Colby Community College (3)	Cowley County Community College (4)
Dodge City Community College (4)	Emporia State University (8)	Flint Hills Technical College (27)
Ft. Hays State University (4)	Garden City Community College (1)	Independence Community College (3)
Highland Community College (5)	Hutchinson Community College (18)	Kansas City Kansas Community College (3)
Kansas State University (2)	Manhattan Area Technical College (2)	MidAmerica Nazarene University (1)
North Central Kansas Technical College (6)Northwest Kansas Technical College (7)	Pittsburg State University (6)
Pratt Community College (8)	Seward County Community College (15)	Washburn Institute of Technology (1)
Washburn University (11)	Wichita State University Campus of Applied Science and Tech	nology (2) Wichita State University (2)

CTE Statewide Articulation Agreements

Document	Description	
Cloud Co. CC - Agri-Biotechnology	Biotechnology in Agriculture	DOWNLOAD
Cloud Co. CC - Agriculture	Agriculture Science	DOWNLOAD
Cloud Co. CC - Agriculture	Animal Science/Comprehensive Agriculture Science	DOWNLOAD
Cloud Co. CC - Agriculture	Plant Systems	DOWNLOAD
Cloud Co. CC - Agriculture Production and Services	Power, Structural & Technical Systems	DOWNLOAD
Cloud Co. CC - Business	Business Entrepreneurship & Management	DOWNLOAD
Cloud Co. CC - Business	Business Finance	DOWNLOAD
Cloud Co. CC - Early Childhood Education	Early Childhood Development & Services	DOWNLOAD
Cloud Co. CC - Graphic Design	Web & Digital Communications	DOWNLOAD
Cloud Co. CC - Graphic Design	Visual Arts	DOWNLOAD
Cloud Co. CC - Nursing	Health Science	DOWNLOAD
Cloud Co. CC - Nursing	Science, Technology, Engineering & Math	DOWNLOAD
Cloud Co. CC - Nursing	BioChemisty	DOWNLOAD
Cloud Co. CC - Wind Energy	Power, Structural & Technical Systems	DOWNLOAD

Excel in CTE (Senate Bill 155)

- State-funded college tuition for high-school students
- Pays for approved technical courses offered by Kansas technical and community colleges
- Most often available to juniors and seniors
- Requires early planning, application & commitment
- Courses and grades appear on the official college transcript

	2010-2011 (Baseline)	2018-2019	2019-2020	2020-2021	2021-2022	2022-2023
Participating Headcount	3,475	13,675	13,934	12,529	13,712	15,264
College Credit Hours Generated	28,000	105,084	109,226	98,681	105,509	115,517
Credentials Earned		1,803	1,631	981	1,656	1,636

Excel in CTE (Senate Bill 155)

- More information at:
- <u>https://www.kansasregents.org/workforce_development/excel-in-</u> <u>career-technical-education-initiative-senate-bill-155</u>
 - Next academic year fees may apply see approved fee list
 - Courses can be online see course list
- Not all CTE courses are Excel in CTE eligible:
 - Must be technical (State tiered funding defined by Statute)
 - Associated to a technical program
 - Check with the college to make sure the courses receive Excel in CTE funding

CTE Credential and Transition Incentive

- Senate Bill 123
- Intended to increase employment success of high school students
- School districts cover assessment fees for CTE credentials upon student request
- Credentials must be on the approved list (created in consultation with the State Board of Education, the Board of Regents, Secretary of Labor, the Secretary of Commerce and representatives of industries that recognize career technical education credentials)
- <u>https://www.kansasregents.org/workforce_development/excel-in-</u> <u>career-technical-education-initiative-senate-bill-155</u>

Scholarships Administered by KBOR

https://www.kansasregents.org/students/student_financial_aid/scholarships_and_grants

- Kansas Career Technical Workforce Grant
- Kansas Comprehensive Grant
- Kansas Hero's Scholarship
- Kansas Computer Science Educator Scholarship
- Kansas Military Service Scholarship
- Kansas National Guard Educational Assistance
- Kansas Nursing Service Scholarship
- Kansas State Scholarship
- Kansas Teacher Service Scholarship
- Kansas ROTC Service Scholarship
- Kansas Career Work Study
- Kansas Promise Act Scholarship
- Kansas Adult Learner Grant

Kansas Promise Act Scholarship

- Eligible institutions must have at least one existing eligible program and include:
 - Public community colleges;
 - Public technical colleges;
 - Washburn Institute of Technology; and
 - Private, not-for-profit institutions that offer eligible programs
- Eligible programs must fall under one of the following fields:
 - Information technology and security;
 - Mental and physical healthcare;
 - Advanced manufacturing and building trades;
 - Early childhood education and development; OR
 - Specific regionally-important fields of:
 - agriculture,
 - food and natural resources,
 - education and training,
 - law, public safety, corrections, and security,
 - transportation, distribution and logistics

Kansas Promise Act Scholarship

Refer to the full requirements of the program at <u>https://www.kansasregents.org/students/student_financial_aid/promise-act-scholarship</u>

Highlights:

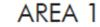
- Must complete FAFSA
- Family income requirements
- Students must maintain satisfactory academic and successfully complete the program within 36 months
- After completion, student must reside in and commence work in Kansas and for at least two consecutive years following completion of the promise-eligible program OR enroll as a full-time student or a part-time student in any public or private postsecondary educational institution with its primary location in Kansas



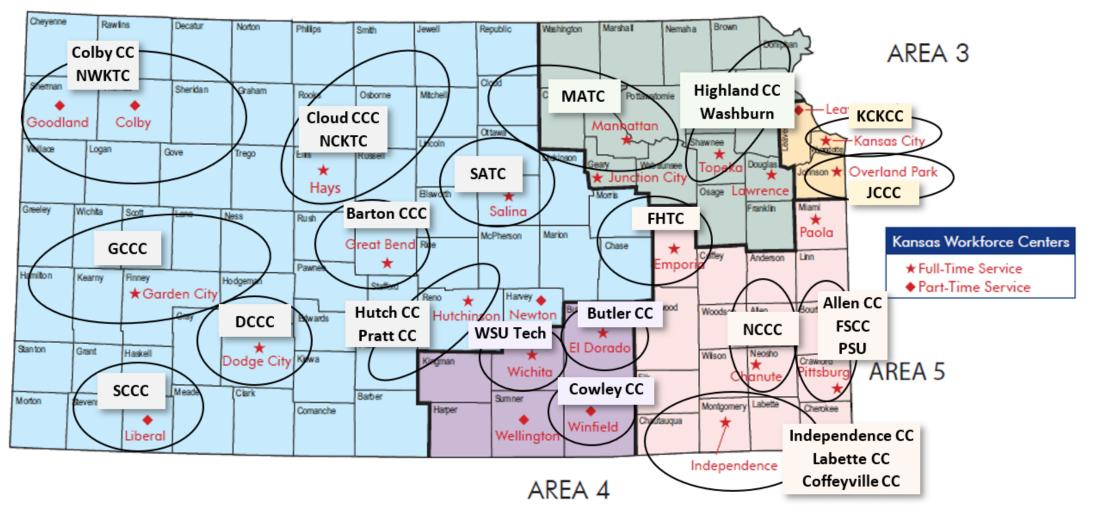
Comprehensive Local Needs Assessment (CLNA) – Perkins V

- Perkins V "Strengthening Career and Technical Education for the 21st Century Act" was signed into law on July 31, 2018
 - Kansas receives approximately \$12 million
 - benefits secondary & postsecondary CTE
- CLNA = Data-driven decision making to improve quality and access
 - Identifies strengths and gaps in CTE programs
 - Drives application development and spending
 - Is repeated every two years
 - Engages regional team partners









Key CLNA Components

- Perkins V Sec.134 (d) "CLNA Consultation shall involve a diverse body of stakeholders, including, at a minimum":
 - Co-Chairs (Regional Secondary & Postsecondary Partners)
 - KANSASWORKS Workforce Development Partners
 - Teachers, Faculty Members, Counselors, Adult Education
 - Secondary & Postsecondary Administration
 - Representatives of Special Populations
 - Students & Parents

- Community Members
- Business & Industry Partners
- Representatives of Tribal organizations (where applicable)
- Representatives of Students in Correctional Facilities and state institutions



Regional CLNA Team

Step 1: Analysis of Labor Market Data


Step 2: Analysis of Student Performance

Step 3: Analysis of Programs

Timeline for the next CLNA

- September 2025 January 2026 Co-chair training meetings
- October 2025 Regional CLNA team list is due
- October January Regional CLNA Team meetings
- February 1, 2026 Completed Needs Assessment Template is due





Questions?

Vera Brown Director, Career Technical Education <u>vbrown@ksbor.org</u> 785-430-4272

Mistie Knox Associate Director, Academic Affairs <u>mknox@ksbor.org</u> 785-430-4279